

Junior English - Grammar 1 -

LESSON 1 : Alphabets

Day 2 Time Frame: 10 minutes

The Alphabet Song 🔥

Up to the ceiling, down to the floor, left to the window, right to the door. Papa kiss me, mama bless me, for now I know my ABC.



Now, I know my ABC, Next time, won't you sing with me.

English Alphabets are divided into two: 1. VOWELS : a, e, i, o, u Examples: apple, ant, egg, eskimo, igloo, ink, orange, office, umpire, up 2. Consonants: b c d f g h j k l m n p g r stvwxyz Examples: Bed, cat, dog, fan, goat, hat, jam, kite, lamp, mop, net, pig, queen, rabbit, snake, toy, vase, water, xylophone, yoyo, zebra.



LESSON 2: Vowels and Consonants (A and An)

Day 3 Time Frame: 10 minutes



Junior

Oh! My English Stand out, Have No Fear, Have Your Sav

LESSON 3: Time to Think (Vowels)

Day 4 Time Frame: 10 minutes



Examples

- Aa apple, ant, art, ambulance, antenna,
- Ee egg, eskimo, elephant, elevator
- Ii indigo, Indian, ink, injection, igloo
- Oo office, octopus, orange, organ, oyster
- UU umpire, ugly, up, under, undershirt

Can you give me some more?



Sentences for the day



Ants store food for the rainy days. An elevator goes up and down. I am afraid of injections. Orange is good for my skin. The monkey climb up the tree.

Activity 1 : Which word does not belong to the group?

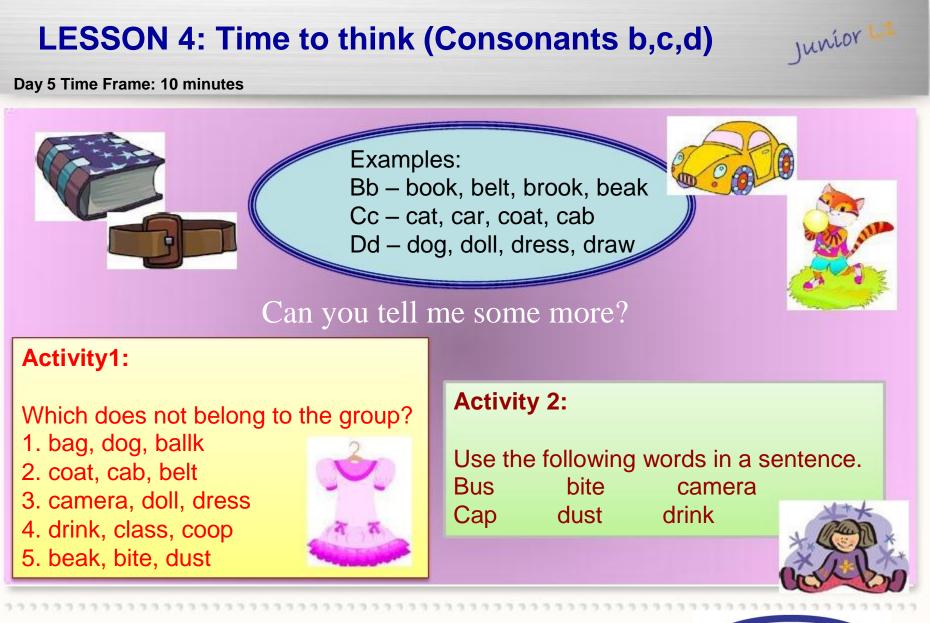
- ant, elephant, art
 octopus, orange, under
 ambulance, interiological
- 3. ambulance, ink, igloo
- 4. ugly, up. Indigo
- 5. ostrich, elevator, egg

Activity 2:

Which word doesn't begin with a vowel?

alligator kite eskimo doll undershirt skirt echo igloo zebra bag octopus mouse



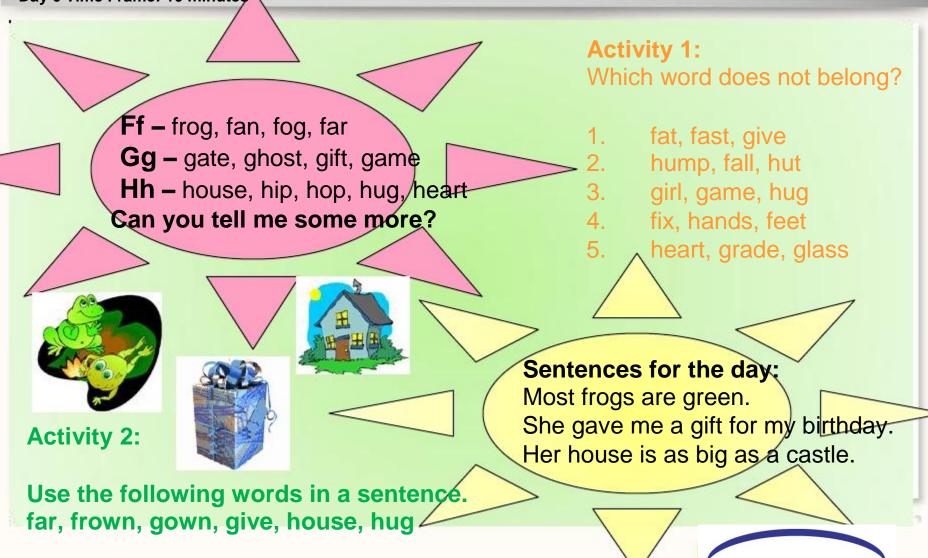




LESSON 5 : Time to Think (f,g,h)

Day 6 Time Frame: 10 minutes





Oh! My English Stand out. Have No Fear. Have Your Sav

LESSON 6 : Time to think (j,k,l)

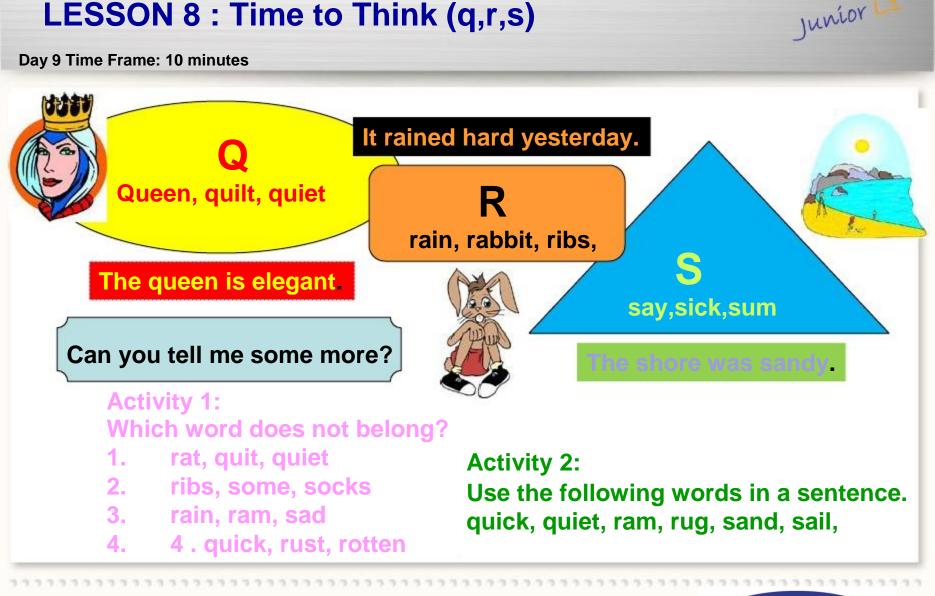
Day 7 Time Frame: 10 minutes



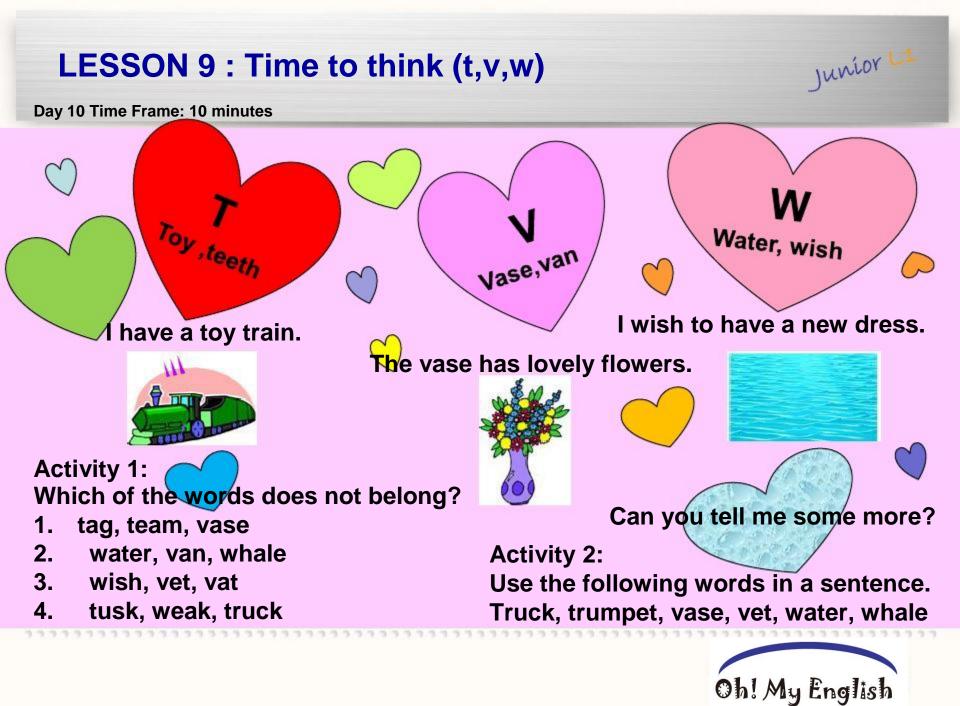




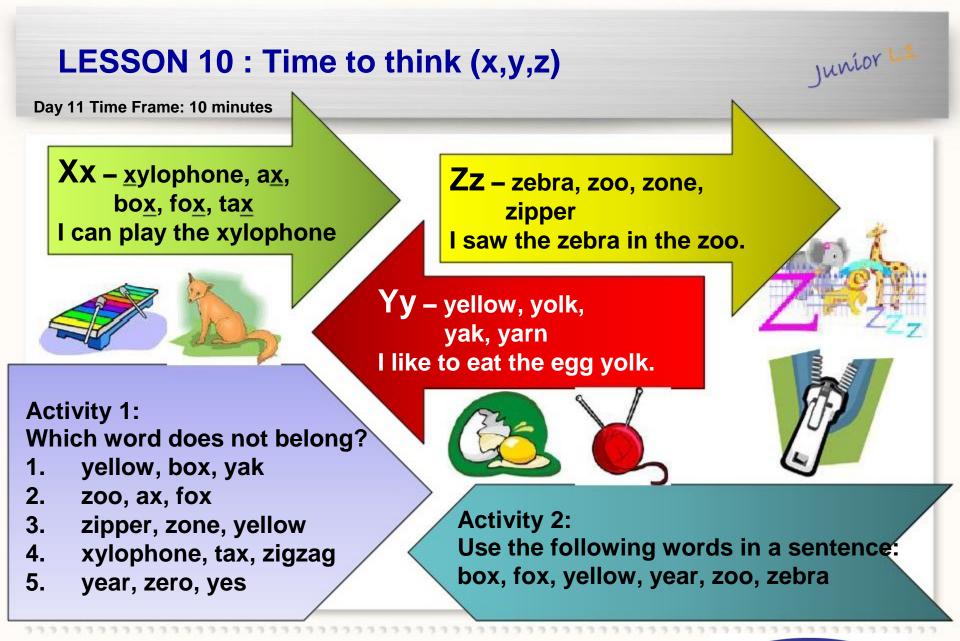








Stand out, Have No Fear, Have Your Say





LESSON 11 : Greetings

Day 1 Time Frame: 10 minutes


Expressions today Hi !Good Hello! I'm Hi! Hello! Morning! fine. Thank Good morning! How are you? How are you? You! And Good afternoon! Goodnight! you? Goodbye! Good evening! Let's practice A: I'm finish with my homework mom. I'm fine B: Alright, you may go to bed now. too. A: Okay mom. Good night mom. B: Good night, sweetie. Sweet dreams. Do you knowlike.?? People around the world have different ways of greeting one another. 1 2 2 2 2 2 Some people bow when they see each other. Some people kiss and hug when they see each other. Some people just shake their hands when they see each other. Oh! My English

Junior

Stand out, Have No Fear, Have Your Say

LESSON 12 : COLORS (Red, Blue, Yellow)


Day 12 Time Frame: 10 minutes



Let's Observe!: Look at your environment. Tell me what things have the same color with our lesson today.



LESSON 13 : Green, Orange, Purple

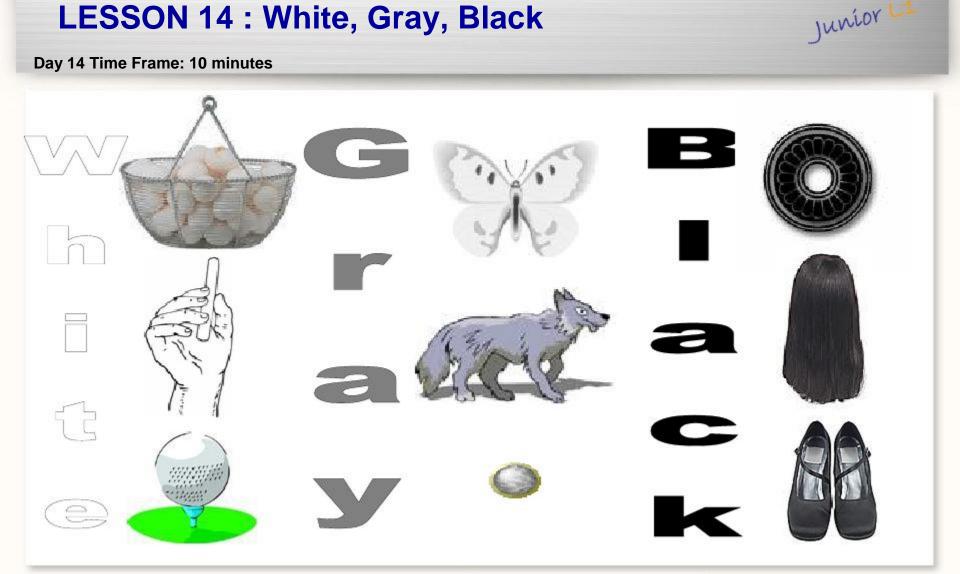


Day 13 Time Frame: 10 minutes



Let's Observe!: Look at your environment. Tell me what things have the same color with our lesson today.





Let's Observe!: Look at your environment. Tell me what things have the same color with our lesson today.



LESSON 15 : Numbers

Day 15 Time Frame: 10 minutes



Stand out, Have No Fear, Have Your Say

LESSON 16 : Lines

Day 19 Time Frame: 10 minutes



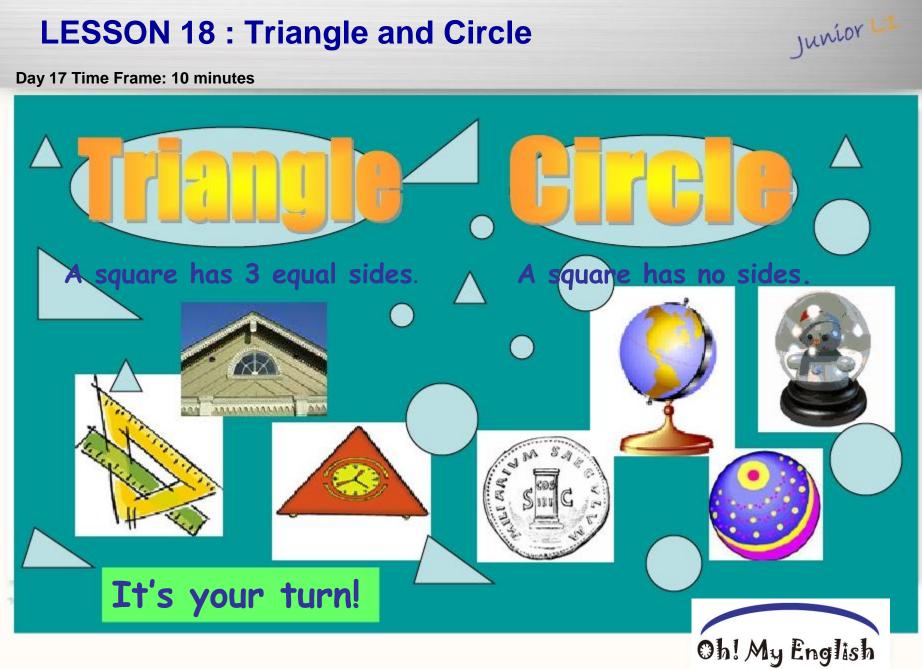


LESSON 17 : SHAPES (Square and Rectangle)

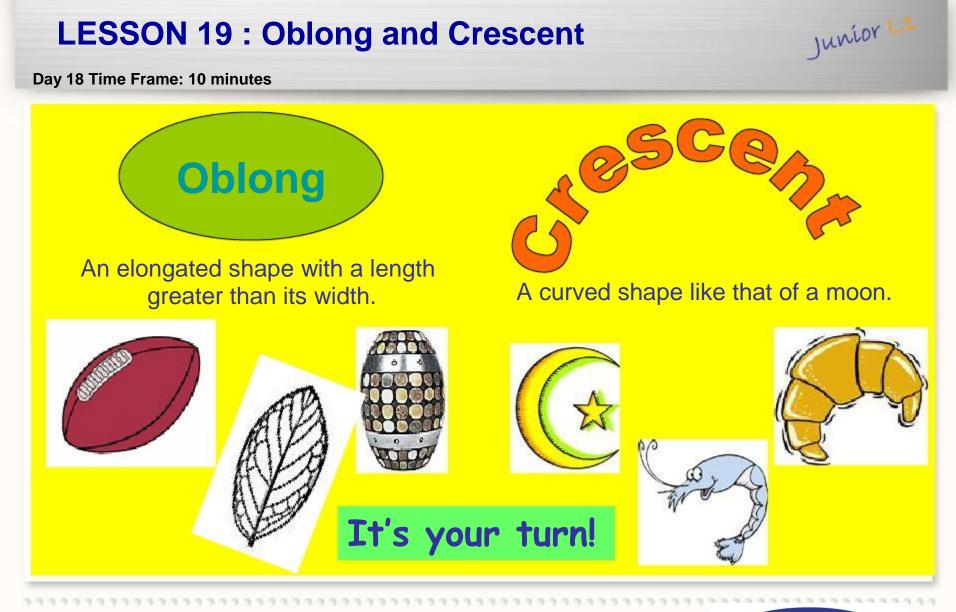
Day 16 Time Frame: 10 minutes







Stand out, Have No Fear, Have Your Say





LESSON 20 : Big and Small

Day 20 Time Frame: 10 minutes



